Motion Detection

MirrorVue
The Perfect Mirror TV

Instruction Manual

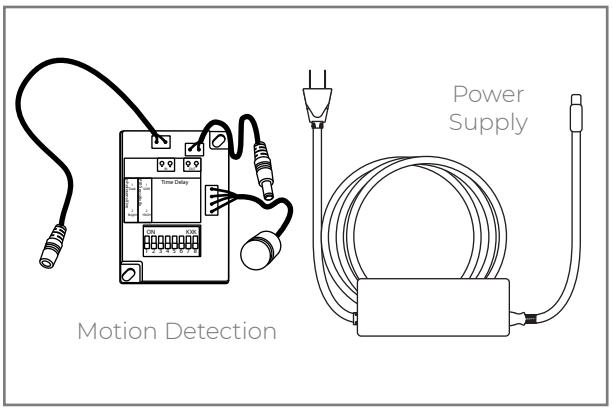

1 Check the items after receiving

Before installing, check to ensure that you have received all the package contents.

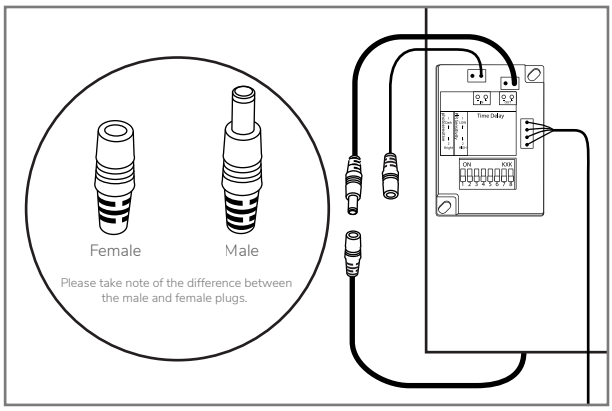

2 Connect to mirror.

Take the male plug of the sensor and connect it to the female plug of the mirror.

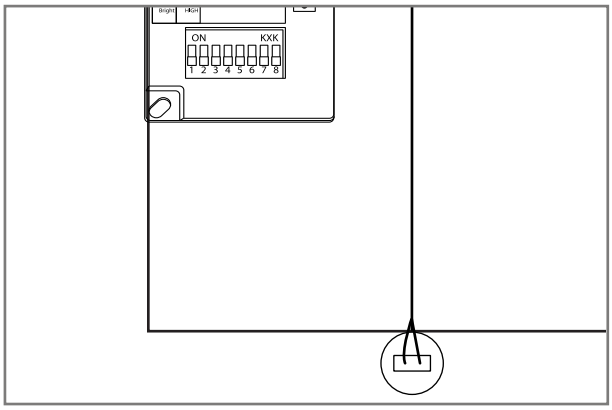

3 Attach the sensor under the mirror.

Attach the sensor under the mirror.

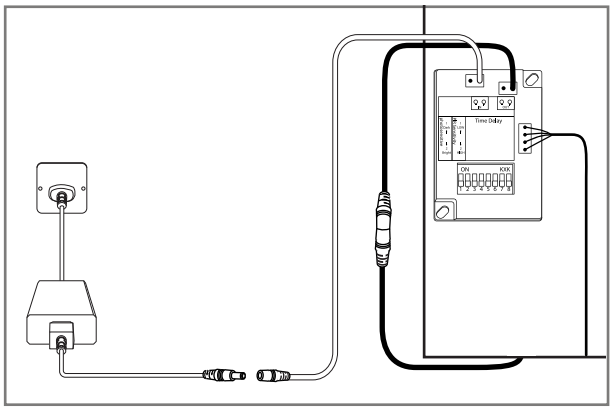

4 Connect to the power supply.

Take the female end of the sensor and connect it to the power supply. Then plug the power supply to a power source to bring power to the mirror.

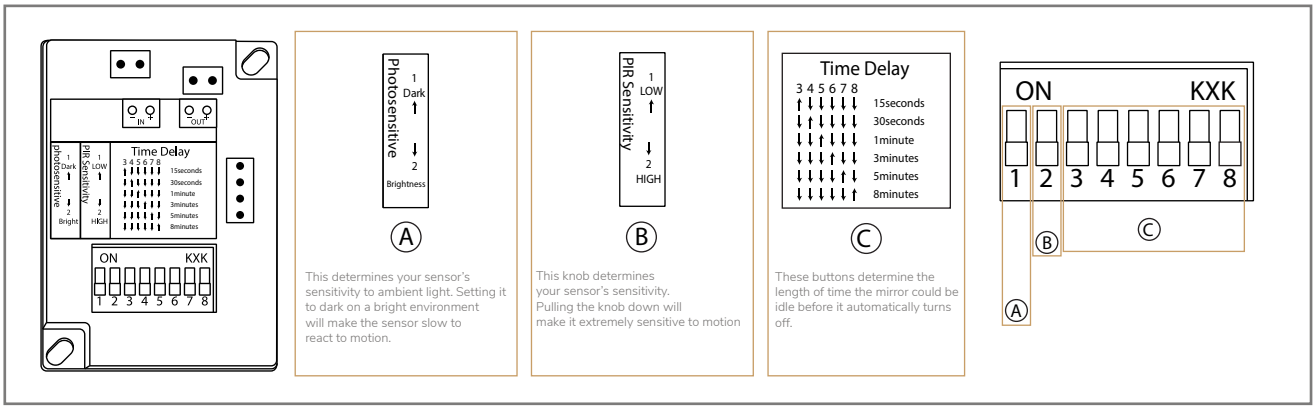

5 Adjust to taste.

Change the sensitivity as well as the time delay according to your needs.

Evervue USA Inc.
5020 Campus Drive, #121,
Newport Beach, CA 92660, U.S.A.

Information subject to change without prior notification.
© Copyright 2001-2019. Evervue USA Inc., www.evervuetv.com

Email us at support@evervue.com